Centrally cleared repo market brief

Repo markets were primarily range-bound as cash continues to sit in the front-end due to continued uncertainty on the Fed rate cut timeline.

On a quarter-over-quarter basis, the Treasury yield curve flattened slightly on rising longterm yields but remained inverted - suggesting a persisting front-end focus (Figure 1).

Mounting uncertainty around the Fed's timeline for cuts this year has kept investors biased toward the short-term.

Figure 1: Yield curve (%)



Source: US Treasury

MMFs saw inflows of \$160B and overall holdings hit a high of over \$6T (Figure 2).

While MMFs are still gradually shifting out of repo and into outright Treasury buys, the pace cooled this quarter. Outright Treasury holdings by MMFs increased 13% QoQ, down from the 27% increase in Q4 of last year. Roughly \$2.4T in MMF cash still lingers in repo, down from the >\$3T peak seen at the middle of last year but still high at almost 40% of overall MMF holdings. The result is a front-end sitting in relative stasis as market participants await conviction on the true timeline of a Fed shift this year.

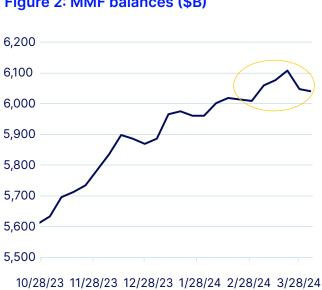


Figure 2: MMF balances (\$B)

Source: Bloomberg

Heavy front-end cash compressed rates slowed the trend of volumes draining out of the Fed's RRP facility.

Cash sitting in the front-end softened rates for most of the quarter, driving a rangebound repo market with limited rate volatility. Even >\$350B in net new bill issuances did little to meaningfully affect the rate dynamic. The SOFR-RRP spread hovered around 1-2 bps and saw little upward pressure until quarter-end – in stark contrast to the rampant volatility of Q4'23 when spreads spiked into the 8-10 bps range (Figure 3).

With repo rates sitting at the RRP level, growth in the FICC Sponsored repo market leveled out to begin the quarter. Average FICC cash balances sat around \$580B in January and February, in line with levels seen in December of '24.

Figure 3: SOFR - RRP spread (%)



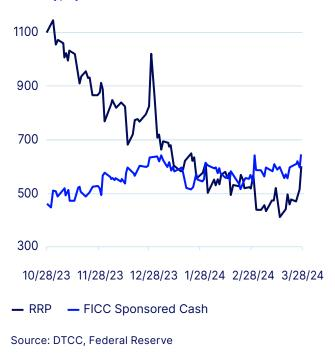
10/28/23 11/28/23 12/28/23 1/28/24 2/28/24 3/28/24

Source: Bloomberg

The Fed's RRP facility continues to see outflows (down 44% on average QoQ); however, balances have leveled out in the \$400-500B range given the compressed rate environment (Figure 4).

Despite a soft beginning to the quarter, volatility around quarter-end drove rising averages balances in March (up 33% from February). At the time of this writing, FICC cash balances have spiked to \$634B in early April on the back of a hotter than expected March CPI print. Evidently, softer rates have not kept market participants out of the FICC Sponsored market – in fact, the market has continued to grow as uncertainty on Fed timeline drives incremental cash to the front-end.

Figure 4: Fed RRP vs FICC Sponsored Cash (\$B)



Market sentiment skewed hawkish this quarter as inflation remains above the Fed's target range and the timeline for cuts continues to be pushed out.

The market started the year significantly more dovish than the Fed, pricing in six total cuts for '24 compared to the three cuts signaled by the Fed at the December FOMC meeting. As the quarter progressed, hot economic data and hawkish Fed sentiment drove market uncertainty on expected Fed activity for the year. The market implied year-end rate rose from just under 4% in early January to almost 5% in early April, suggesting the evaporation of market expectations for four total '24 cuts over the course of the quarter.

At the time of this writing, March CPI printed above expectations and further pushed out market expectations of a first cut to late Q3 (Figure 6).

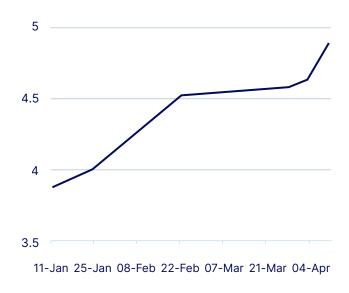
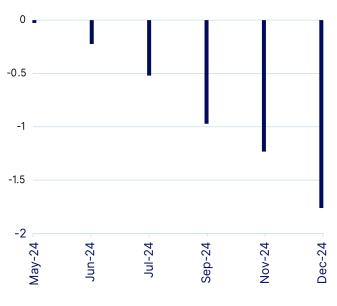


Figure 5: YE'24 Market implied rate (%)

Source: Bloomberg

Figure 6: Number of cuts priced in market – 4/10/24



Source: Bloomberg

Looking ahead, the market will continue to keep an eye on economic data to calibrate views on the Fed's timeline for long-anticipated easing. Continued market uncertainty may keep heavy cash in the frontend and suppress volatility in repo markets (similar to Q1'24), even as new issuances and QT continue. That being said, transition into an easing regime more quickly than expected could pull cash out of overnight markets and drive pressure on repo. Bill paydowns (\$128B expected in April) will add cash to the market, although the usual outflow of cash around tax season could offset this impact. Ultimately, the supply-demand dynamic in repo markets will hinge upon upcoming economic data over the next quarter. Amidst this backdrop, the final rulebook proposal for the upcoming SEC Clearing mandate (effective for repo in mid-2026) was released in March.

As market participants continue to assess implications of the final proposal and move into compliance, activity in cleared repo is expected to grow.

\$128_B

Bill paydowns will add cash to the market, although the usual outflow of cash around tax season could offset this impact.



State Street Corporation One Congress Street, Boston, MA 02114-2016

www.statestreet.com

The material presented herein is for informational purposes only. The views expressed herein are subject to change based on market and other conditions and factors. The opinions expressed herein reflect general perspectives and information and are not tailored to specific requirements, circumstances and/or investment philosophies. The information presented herein does not take into account any particular investment objectives, strategies, tax status or investment horizon. It does not constitute investment research or investment, legal, or tax advice and it should not be relied on as such. It should not be considered an offer or solicitation to buy or sell any product, service, investment, security or financial instrument or to pursue any trading or investment strategy. It does not constitute any binding contractual arrangement or commitment of any kind. State Street is not, by virtue of providing the material presented herein or otherwise, undertaking to manage money or act as your fiduciary.

You acknowledge and agree that the material presented herein is not intended to and does not, and shall not, serve as the primary basis for any investment decisions. You should evaluate and assess this material independently in light of those circumstances. We encourage you to consult your tax or financial advisor.

All material, including information from or attributed to State Street, has been obtained from sources believed to be reliable, but its accuracy is not guaranteed and State Street does not assume any responsibility for its accuracy, efficacy or use. Any information provided herein and obtained by State Street from third parties has not been reviewed for accuracy. In addition, forecasts, projections, or other forward-looking statements or information, whether by State Street or third parties, are not guarantees of future results or future performance, are inherently uncertain, are based on assumptions that, at the time, are difficult to predict, and involve a number of risks and uncertainties. Actual outcomes and results may differ materially from what is expressed herein. The information presented herein may or may not produce results beneficial to you. State Street does not undertake and is under no obligation to update or keep current the information or opinions contained in this communication.

To the fullest extent permitted by law, this information is provided "as-is" at your sole risk and neither State Street nor any of its affiliates or third party providers makes any guarantee, representation, or warranty of any kind regarding such information, including, without limitation, any representation that any investment, security or other property is suitable for you or for others or that any materials presented herein will achieve the results intended. State Street and its affiliates and third party providers disclaim any warranty and all liability, whether arising in contract, tort or otherwise, for any losses, liabilities, damages, expenses or costs, either direct, indirect, consequential, special or punitive, arising from or in connection with your access to and/or use of the information herein. Neither State Street nor any of its affiliates or third party providers shall have any liability, monetary or otherwise, to you or any other person or entity in the event the information presented herein produces incorrect, invalid or detrimental results.

To learn how State Street looks after your personal data, visit: https://www.statestreet.com/utility/privacy-notice.html. Our Privacy Statement provides important information about how we manage personal information.

No permission is granted to reprint, sell, copy, distribute, or modify any material herein, in any form or by any means without the prior written consent of State Street.

©2024 State Street Corporation and/or its applicable third party licensor. All rights reserved.

6554337.1.1.GBL. Expiration date: 12/31/2024